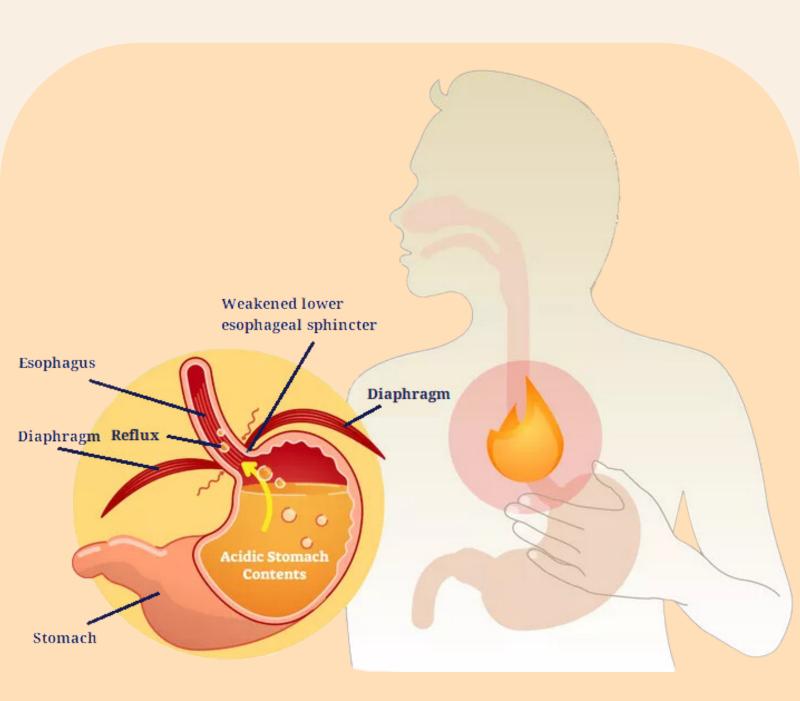


# GERD



Gastro esophageal reflux disease is a disease in which the gastric acids travel back up into the esophagus.

#### Causes

· Weakening of the lower esophageal sphincter which prevents reflux of the gastric acids.





- Lying downimmediately after a meal
- Eating a large meal or eating late at night





- Obesity
- Fatty foods or spicy foods



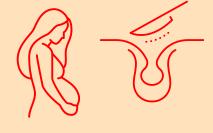


- Smoking or second hand smoking
- · Alcohol





- Pregnancy
- · Hiatus hernia



- Carbonate drinks and caffeinated drinks
- · Certain medications





## Symptoms

- · Burning in the chest
- · Chest pain
- · Shortness of breath



- Sore throat
- · Belching
- Sour taste in the mouth (reflux)




- · Bloating
- Nausea
- · Bad breath







## Complications

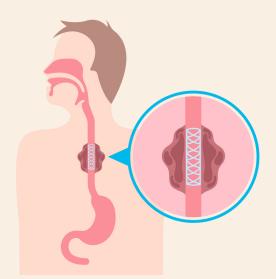


01



Esophagitis – inflammation of the esophageal mucosa leading to bleeding and ulcer formation.

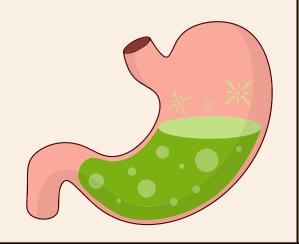
02



Esophageal stricture
- narrowing of the
esophagus due to
scar tissue causing
difficulty in
swallowing.

Barrett's Esophagus – precancerous changes in the lining of the esophagus due to chronic damage from the stomach acid.

03



04

Chronic cough or asthma



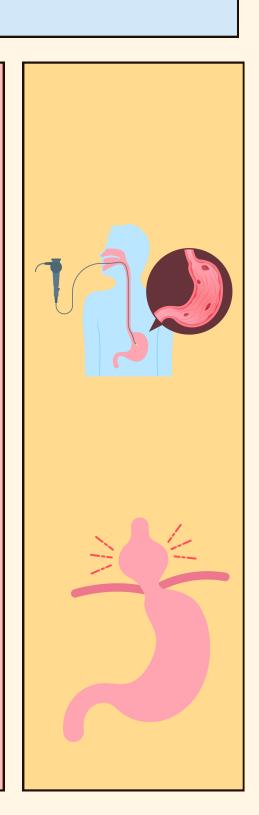
## Diagnosis




Physical history of aggravating of alleviating factors

#### Tests:

- 1. Endoscopy a camera that is place down your esophagus to check for damage to the tissue or any abnormal growth.
- 2. Esophageal manometry to check the rhythm of your esophageal muscles as your swallow.





- 3. Esophageal pH study a test that checks when and how long acid stays in your esophagus.
- 4. Barium swallow helps to detect if your esophagus is becoming narrow

#### Treatment

- Lifestyle Changes
  - o Avoid aggravating foods
  - o Take a light diet
  - o Don't lie down for 3 hours after meals
  - o Avoid smoking and alcohol
  - o Avoid obesity
  - o Elevate your head while sleeping



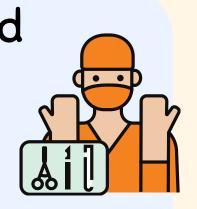




Medications various types of antacids.



Surgery – if medical and lifestyle management fail.



Surgery includes Nissen fundoplication in which the surgeon wraps the top of your stomach around your lower esophageal sphincter to re-create the similar mechanism.